Fires

10-



П





Getting the right look has never been easier with mix and match fires, surrounds, back panels and hearths. With prices to suit all budgets, a choice of styles to suit your home and quality products designed to last, no wonder we're the UK's national fires retailer.

A comprehensive range of fire products and accessories includes gas, electric and solid fuel fires, including insets, stoves and wall hung.

Spark some ideas

Not only is there a huge range of products to choose from, there's also loads of great help and advice, articles and videos to support and inspire you throughout your whole project see **diy.com/fires**

Help and advice

If you need assistance, please come into store, you'll get help with those accessories and extras that make all the difference – from surrounds, back panels and hearths, to handy decorative accessories.

Finance it your way

You can finance your entire project with a range of flexible finance options. For details, see **diy.com/finance**

In store or at your door



Click + Collect

Need it quick? Click + Collect is available on 1,000s of products.*



Home delivery

Don't move a muscle. Get your order at a time that suits you when you choose next day or named day delivery.**



Van hire

Use our Hertz 24/7 hourly van hire service to help you get your items home. Prices start at £15 per hour at participating stores.***

- * Selected products are not available as part of our Click + Collect service. Available in selected stores only. Restrictions apply, see diy.com
- ** Delivery charges may apply, see page 91.
 *** Participating stores only. Please visit our store locator at diycom to see if your nearest store is participating. Terms and conditions apply, visit www.hertz247.com/bq for further details.

Prices correct as of 9 September 2022.

Prices and availability may have changed since the publication of this brochure. Customers are advised to check current prices online at diy.com before purchasing

Bring ing Hereits in the second secon

| Choosing your fire | 0 |
|-----------------------------------------|----|
| Dimplex fires | 0 |
| Fireplace suites | 12 |
| Tall chimney breast fireplace suites | 3: |
| Wall hung fires | 3! |
| Stoves | 4 |
| Electric & gas stoves | 4 |
| Solid fuel stoves | 58 |
| Inset fires | 6(|
| Surround sets for stoves | 6 |
| Surround sets for inset fires | 6 |
| Back panels & hearths | 74 |
| Mix and match fire and surround sets | 7(|
| Create your own fireplace | 8 |
| Accessories | 8 |



Your choice of fires

There's a wide variety of fires in our brochure, here's what you'll find -



Fireplace suites

Fireplace suites give you a complete fireplace in one purchase, simply install against the wall and plug in. It includes your surround, back panel (when required), hearth and fire.



Start on page 35

Wall hung fires

Wall hung fires are quick and easy to install, with everything you need in one box. Electric wall hung fires simply hang and plug in. Gas wall hung fires should be installed by a Gas Safe registered engineer.



Start on page 46

Stoves

Stoves are available in gas, electric or solid fuel types. Electric stoves are portable, simply plug in and enjoy. Flueless gas stoves should be installed by a qualified professional. Solid fuel stoves are more efficient than open fires and are Ecodesign Ready 2022 compliant.



Start on page 60

Inset fires

Electric inset fires are easy to install as they don't require a chimney or flue. Whatever your flue type we have a solution to meet your gas inset fire requirements.



Start on page 66

Surrounds, back panels and hearths

Choose from painted, wood or micro marble, with a complete surround set. Or create your own look by choosing a surround, then adding a matching or contrasting back panel and hearth.



Mix and match fire and surround sets

Whether you choose gas or electric there is a mix and match option for you. We've matched inset and stove fires with a selection of surround sets, but the final choice is yours.

Accessories - Start on page 97

Whether you want a log basket or a fully coordinated fireside set – you'll find it here.

Choosing your fire

There's lots of information in this brochure – plus there's more information at **diy.com/choosingtherightfire**

1. Which type of fuel will you use?







Clean and efficient a great source of heat for your home.



Look out for the green gas logo for our most energy efficient options, helping you control your energy bills.



energy bills. All gas fires must be installed by a Gas Safe registered engineer. For more info go to

www.gassaferegister.co.uk





Electric fires allow you to bring the warmth of a flame effect to a room with or without heat. A clean and instant alternative. Just plug in and go!



Choosing the right fuel for your solid fuel stove or open fire

Smoke controlled areas have been introduced into the UK by The Clean Air Act and are regulated by the Local Authorities. If you're unsure whether you live within one of these areas, please search online for latest advice from DEFRA or call 03459 335577.

- In smoke controlled areas, you need to ensure you're only burning approved smokeless fuels in your solid fuel stove or open fire. If it's a wood only burner, your appliance must be certified as DEFRA exempt and you must ensure you only burn dry wood with less than 20% moisture. Kin dried wood is ideal for these types of stoves.
- Opting for a coal fire? You'll need to consider using a smokeless product so you're able to reduce the amount of air pollution emitted.
- Features & controls



Control type manual -The function controls are on the unit.



Control type remote -Has a separate remote control for ease of use.



Control type thermostatic - Thermostats switch heat on and off to maintain heat levels. This reduces the overall heat output required during use, helping you use less energy and reduce running costs.

- No matter where you live, if you're burning wood fuel it'll be more effective and emit fewer pollutants if the logs are as dry as possible. To ensure this, it's best to store them in a log store or covered area with free air circulation.
- It's now a building regulation to have a carbon monoxide (CO) detector fitted in the same room as a solid fuel stove, log burner or open fire. However, for peace of mind, we recommend you fit one no matter what type of fire you have - old or new.



Control type slide - The control is located in an accessible position for easier lighting of the unit.



LED bulbs use less energy than conventional bulbs.

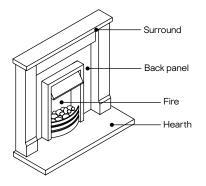
2. Which chimney or flue type do you have?

| Chimney or flue | Brick or stone (Class 1) Older properties, typically pre 1960s Traditional chimney, usually rise up out of the rooftop. | Pre- fabricated flue† (Class 2) • Newer properties built after 1960s • Metal flue pipe on the roof. | Pre-cast Pre-cast Newer properties Raised ridged tile or metal flue pipe on the roof Shallower in depth compared to usual chimney. | No chimney • No chimney |
|--------------------|-----------------------------------------------------------------------------------------------------------------------------------------------------------------------------------|--------------------------------------------------------------------------------------------------------------------|----------------------------------------------------------------------------------------------------------------------------------------------------------------|-------------------------|
| Gas | • | • | • | • |
| Electric | • | • | • | • |
| Solid fuel | | | | |

3. Choosing your fireplace

One box solution

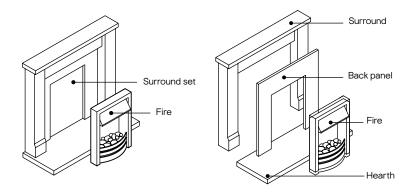
To create a simple yet stunning room update, choose from our fireplace suites (page 12) or wall hung (page 35) fires ranges. These provide a one-box solution and if you choose electric you can simply install against your wall, plug in and enjoy!



Mix and Match

Alternatively, choose from our range of stoves or inset fires and pair with a surround set to get the look you want.

For full customisation, create your own fireplace by selecting your fire, then adding a surround, back panel and hearth to build your own unique look. Have a look at our Mix and Match ideas on page 76-86.



If you are unsure about the suitability of a fire and your intended location for it, you should check local Building Regulations. If in any doubt, or where required by law, consult a competent person who is registered with an electrical self certification scheme. †Some metal flue boxes are a wider 7" meaning you can have a Class 1 fire also. Some fires in this brochure are primarily designed to provide top up heat and are not intended as a primary heat source.



The beauty of a real fire, the simplicity of electric.

An Optimyst fire provides the beauty of a real fire with the simplicity of electric and will captivate you from the moment you see it.

The authentic three-dimensional flame and smoke effect is created by lights reflecting against ultra-fine filtered water mist, an illusion so realistic you will find it difficult to distinguish from the real thing. The flame effect can also be adjusted from gentle 'embers' to 'roaring flame' to give you the flame picture of your choice.

Optimyst is available in a selection of fires across freestanding stoves, insets, wall mounted fires and complete suites to enhance the ambience of any home. Please see these products featured in the relevant sections of this brochure.



Why choose Optimyst?

Optimyst Stove

PAGE 51



Optimyst Inset

PAGE 62



1

Unique Optimyst effect

An authentic and unique three dimensional flame and smoke effect created by lights reflecting against ultra fine filtered water mist.



2kW heat output

Offering up to 2kW of heat via a fan heater.



Choice of 2 heat settings

A choice of 1kW or 2kW heat output helping control running costs.



Thermostat

Maintains the desired room temperature by automatically switching on and off.

Re Op

Remote control

Operate the fire from the comfort of your armchair.



Fuel beds

Complete the look of a real fire with the log effect fuel bed.

Flame effect only

Enjoy the ambience of the flickering flame effect any time without the heat.

Easy to use



Simply plug in the fire, top up the water tank, and you are ready to go!

Design choice

Choose the model for your home from insets, stoves, suites & wall-mounted designs.

PAGE 37

Optimyst Wall Fire

WALL MOUNTED ELECTRIC FIRE



Helmsdale*

Complex®





Optiflame[®]

Ignite your Imagination


Optiflame is our original flame effect which has been continually refined and improved since it revolutionised the electric fires market in 1988.

Optiflame uses the art of illusion with the flame effect being created from a reflecting surface, producing a series of seemingly random flickers that mimic the real thing to produce a convincing 2D flame effect that adds depth and comfort to any space.

Optiflame is available across a wide range of our fire styles, offering you a way to bring the luminescence of flame to any space.

Please see our range of Optiflame products featured in the relevant sections of this brochure.





Fireplace suites

Fireplace suites give you a stunning fireplace in one purchase, simply install against the wall and plug in.

Includes: Surround, back panel*, hearth and fire. *Not all fireplace suites require a back panel

Bradbury

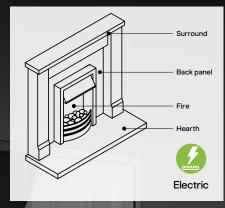
- 💋 Electric
- Heat output adjustable low 0kW/high 2kW
- Front facing convected heat
- Eco flame
- 3 log flame effect settings
- 7 day timer
- Flat to wall installation
- No assembly required

H675 X W1280 X D330mm White Ambience 5060534980747 **£630** White 5060534980303

£610



Search for 'katell bradbury' on diy.com



- Contemporary low level, landscape, flat wall fixing
- 12x colour mood light
- Can use the flame effect only
- Eco Design compliant
- Clever smart remote control
- with numerous functions
- Remote daily or 7 day timer with integrated thermostat to adjust the heat to suit your requirements
- Remote has a draft feature

 if a sudden drop of room temperature is detected the fire will turn off the heat immediately.

For individual manufacturer's guarantee terms and conditions see page 90. For B&Q guarantee terms and conditions visit div.com. Your legal rights are not affected.



Nightingale

- 💋 Electric
- Heat output low 1kW/high 2kW
- Realistic glowing log bed, LED flame
- Front facing convected heat
- Flat to wall installation
- Under mantle lights

H1075 x W1220 x D360mm Ash white 5030478715958

£780



Search for 'be modern nightingale' on diy.com



Charing

- 💋 Electric
- Heat output low 0.9kW/high 1.8kW
- Front facing convected heat
- Glowing log bed
- Latest LED flame effect
- Adjustable brightness settings

Flat to wall installation

H1150 x W1370 x D360mm Ash white & oak effect 5030478717259

£740



Search for 'be modern charing' on diy.com



Linford

6 Electric

- Heat output low 0.95kW/high 1.8kW
- Front facing convected heat
- · Painted suite, cast iron effect stove
- Glowing log effect fuel bed
- Flat to wall installation
- Self-assembly required

H1000 x W1120 x D350mm White, oak effect 5023539026049



Search for 'focal point linford' on diy.com



Oakmead Optiflame suite

6 Electric

• Heat output low 1kW/high 2kW

- Bottom front facing convected heat
- Optiflame LED flame effect
- Glowing log fuel bed
- Independent controllable flame

• Thermostatic control with 2 heat settings H1000 x W1040 x D340mm

Ivory white, oak, grey 5011139062154

£510



Search for 'dimplex oakmead' on **diy.com**



Optimyst suite

💋 Electric

- Heat output low 1kW/ high 2kW
- Top upward facing convected heat
- Optimyst 3D flame smoke effect
- Glowing Log effect fuel bed
- Independent controllable flame
- · Thermostatic control with 2 heat settings
- H864 x W920 x D316mm
- Warm white 5011139045409





Search for 'dimplex optimyst' on diy.com

For individual manufacturer's guarantee terms and conditions see page 90. For B&Q guarantee terms and conditions visit diy.com. Your legal rights are not affected.





Attley

🚺 Electric

- Heat output low 0.9kW/high 1.8kW
- Front facing convected heat
- Surround complete with electric stove and flue pipe
- Glowing log bed, under mantel lights
- Flat to wall installation

H1058 x W1070 x D350mm Stone, anthracite, oak effect 5030478715989 **£640**

Anthracite, oak veneer 5030478716016 **£650**





Burnham Optimyst Suite

6 Electric

- Heat output low 1kW/ high 2kW
- •Top upward facing convected heat
- Optimyst 3D flame smoke effect
- Glowing Log effect fuel bed
- Independent controllable flame
- Thermostatic control with 2 heat settings H870 x W920 x D310mm

Dove white & black 5011139101167

£880



Search for 'dimplex optimyst' on diy.com



Fontwell micro marble

Electric

- Heat output low 0.9kW/high 1.8kW
- Front facing convected heat
- Glowing log bed
- Latest LED flame effect
- Adjustable brightness setting
- Under mantel lights included
- Flat to wall installation
- Self-assembly required

H1125 x W1270 x D400mm White marble & slate effect 5030478717143

£940



Search for 'be modern fontwell' on diy.com



Fontwell micro marble

Electric

- Heat output low 0.9kW/high 1.8kW
- Front facing convected heat
- Glowing log bed
- Latest LED flame effect
- · Adjustable brightness setting
- Under mantel lights included
- · Flat to wall installation
- Self-assembly required

H1125 x W1270 x D400mm

White marble & Herringbone effect 5030478717563

£940



Search for 'be modern fontwell' on diy.com



Emmbrook



- Heat output low 0.9kW/high 1.8kW
- Front facing convected heat
- · Glowing log bed
- Latest LED flame effect
- Adjustable brightness setting
- Under mantel lights included
- Flat to wall installation

H1115 x W1220 x D350mm Grey & slate effect 5030478717235

£730



Search for 'be modern emmbrook' on **diy.com**



Eastcote

6 Electric

- Heat output low 0.9kW/high 1.8kW
- Front facing convected heat
- Glowing log bed
- Latest LED flame effect
- Adjustable brightness setting
- Under mantel lights included
- Flat to wall installation

H1115 x W1220 x D350mm Grey & slate effect 5030478717532

£730



Search for 'be modern eastcote' on diy.com



Deansgate

- 6 Electric
- Heat output low 1kW/high 2kW
- Front facing convected heat
- Glowing coal bed
- Latest LED flame effect
- Flame effect only setting
- Under mantel lights
- Flat to wall installation
- Fully assembled one box product
- H1050 x W1220 x D300mm

Grey & black 5030478716993

£810



Search for 'be modern deansgate' on diy.com



Colville MKII

💋 Electric

- Heat output low 1kW/high 2Kw
- Front facing convected heat
- Glowing coal bed
- Latest LED flame effect
- · Flame effect only setting
- Flat to wall installation

Fully assembled one box product

H1078 x W1170 x D300mm Soft white 5030478715347





Search for 'be modern colville' on diy.com



New

Elberton



- Heat output low 1kW/high 2kW
- · Front facing convected heat
- Realistic glowing coal bed
- Latest LED flame technology
- Flame only setting
- Under mantel lights included
- Tile effect inserts
- Fully assembled one box product
- Flat to wall fix no chimney or flue required
- H1115 x W1320 x D330mm Ash white 5030478720440

£920



Search for 'be modern elberton' on **diy.com**



Rockford

🚺 Electric

- Heat output low 0.95Kw/high 1.8kW
- Front facing convected heat
- Painted suite, cast iron effect stove
- Glowing log effect fuel bed
- Self-assembly required
- H1000 x W1120 x D350mm Grey oak effect 5023539026032
- £310



Search for 'focal point rockford' on diy.com

- Heat output low 0.95Kw/high 1.8kW
- Front facing convected heat
- Painted suite, cast iron effect stove
- Glowing log effect fuel bed
- Self-assembly required

H1000 x W1120 x D350mm Grey oak effect 5023539026056

£390



Search for 'focal point hurst' on diy.com







Atherstone Brick

- 🚺 Electric
- Heat output low 0.75kW/high 1.5kW
- Front facing convected heat
- Glowing log effect fuel bed
- Latest LED flame effect, independently of heat
- 3 flame intensity levels
- Flat to wall installation
- No assembly required

H800 x W1000 x D240mm

Brick surround set 5023539026346

£348



Search for 'focal point atherstone' on diy.com



Atherstone Slate

🚺 Electric

- Heat output low 0.75kW/high 1.5kW
- Front facing convected heat
- Glowing log effect fuel bed
- Latest LED flame effect, independently of heat
- 3 flame intensity levels
- · Flat to wall installation
- No assembly required
- H800 x W1000 x D240mm Slate surround set 5023539026353

£348



Search for 'focal point atherstone' on diy.com

For individual manufacturer's guarantee terms and conditions see page 90. For B&Q guarantee terms and conditions visit diy.com. Your legal rights are not affected.



Edmonton



- Heat output low 1kW/high 2kW
- Front facing convected heat
- Widescreen LED electric fire with Chrome trim and fret
- Realistic glowing log bed
- Fully assembled one box product
- Flat to wall fix

H942 x W1050 x D280mm Soft white 5030478691931





Search for 'be modern edmonton' on diy.com



Ashburnham

Electric

- Heat output low1kW/high 2kW
- Widescreen LED fire with brushed chrome trim
- Realistic glowing log bed
- Fully assembled one box product
- Flat to wall fix

H840 x W1170 x D300mm

Matt cashmere 5030478691894

£640



Search for 'be modern ashburnham' on diy.com





Electric

- Heat output low 1kW/high 2kW
- Front facing convected heat
- Ultra-modern glass fronted wide screen LED fire
- Glowing log bed
- Flat to wall installation
- Fully assembled one box product
- H985 x W1120 x D330mm

Ash white, chrome trim 5030478715286 **£640** Ash white, black nickel trim 5030478715316 **£640** Grey & oak effect 5030478716955 (Shown)





Search for 'be modern alder' on diy.com





New

Kingswell

6 Electric

- Heat output up to 2kW
- Front facing convected heat
- Realistic glowing log bed
- Latest LED flame technology
- Flat to wall fix no chimney or flue required
- Fully assembled one box product
- H1022 x W1170 x D300mm
- Dark Grey 5030478720464

£880



Search for 'be modern kingswell' on diy.com

Calida

- 6 Electric
- Heat output up to 2kW
- Front facing convected heat
- Ultra-modern glass fronted LED fire
- Glowing log bed
- 7 day programmable thermostatic remote control.
- Flat to wall installation
- · Fully assembled one box product
- H1071 x W1220 x D300mm Ash white 5030478715378

£740



Search for 'be modern calida' on diy.com

For individual manufacturer's guarantee terms and conditions see page 90. For B&Q guarantee terms and conditions visit diy.com. Your legal rights are not affected.



Mayford



- Heat output adjustable low 0kW/high 2kW
- Front facing convected heat
- Coal effect coal bed
- Eco LED flame
- Flame independent from heat
- 7 day timer
- Flat to wall installation
- No assembly required

H891 x W1156 x D300mm White 5060534980426

£560



Search for 'katell mayford' on diy.com



Chelford

🙆 Electric

- Heat output low 1kW/high 2kW
- Front facing convected heat
- Glowing log bed
- Latest LED flame effect
- Flame effect only setting
- Flat to wall installation
- Fully assembled one box product H1083 x W1220 x D300mm

Ash white 5030478716931

£710



Search for 'be modern chelford' on diy.com



Easton

Electric

- Heat output low 1 Kw/high 1.5kW
- Front facing convected heat
- Painted suite, glass front
- Glowing log effect fuel bedFlat to wall installation
- Self-assembly required
- H872 x W1140 x D330mm White, marble effect 5023539026087

£440

3 🔊 🗟 💷 FOCALPOINT

Search for 'focal point easton' on diy.com

1 AND



Calbourne

6 Electric

- Heat output low 1 Kw/high 1.5kW
- Front facing convected heat
- Painted suite, glass front
- · Glowing log effect fuel bed
- Flat to wall installation
- · Self-assembly required

H872 x W1140 x D330mm White 5023539026070

£420



Search for 'focal point calbourne' on diy.com



Medford

6 Electric

- Heat output low 1kW/high 1.8kW
- Front facing convected heat
- Painted suite, glass front
- 7 colour mantel lights Log effect
- Flat to wall installation
- No assembly required

H690 x W1080 x D235mm White 5023539026018



Search for 'focal point medford' on diy.com



Horsham



- Heat output low 1kW/high 1.5kW
- Front facing convected heat
- Painted suite, glass front
- Glowing log effect
- Flat to wall installation
- Self-assembly required

H872 x W1140 x D330mm Grey, oak effect 5023539026063



Search for 'focal point horsham' on diy.com



Amersham

6 Electric

- Heat output low 1kW/high 1.5kW
- Front facing heater
- Glowing log effect fuel bed
- Self-assembly required
- Flat to wall installation

H886 x W1140 x D330mm White 5023539021921

£470



Search for 'focal point amersham' on diy.com



Elvington



- Heat output low 0.95kW/high 1.5kW
- Front facing convected heat
- Glowing log effect fuel bed
- Latest LED flame effect
- 5 flame intensity levels, independent of heat
- Flat to wall installation
- Self-assembly required

H943 x W1000 x D225mm White 5023539026360

£430



Search for 'focal point elvington' on diy.com



Blakemere MK2

🚺 Electric

- Heat output low 1kW/high 2kW
- Front facing convected heat
- Glowing log effect bed
- Latest LED flame effect
- Flame effect only setting
- Flat to wall installation
- Fully assembled one box product

H985 x W1120 x D330mm Natural oak & stone effect 5030478716979

£670



Search for 'be modern blakemere' on diy.com



Beauport

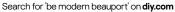
[Electric

- Heat output low 1kW / high 2kW
- Featuring an LED electric fire with chrome trim and fret
- Featuring under mantel lights to enhance
 the look
- · Glowing coal effect bed
- · Side control switches for easy operation
- · Fully assembled one box product
- · Flat to wall fix

H1096 x W1220 x D300mm Matt cashmere 5030478691863

£610









Ellison

6 Electric

- Heat output low 1kW / high 2kW
- Electric fireplace suite with soft curved arch
- Featuring an LED electric fire with chrome trim
- Featuring under mantel lights to enhance the look
- Glowing coal effect bed
- Side controls for easy operation
- Fully assembled one box product
- Flat to wall fix

H1038 x W1220 x D300mm Soft white 5030478691887

£610



Search for 'be modern ellison' on **diy.com**

bemodern[®]

Ellenslea micro marble

- 6 Electric
- Heat output up to 2kW
- Front facing convected heat
- 5 LED Flame intensities
- Flame effect only setting
- 7 colour fuel bed options
- 7 day programmable thermostatic remote control
- Flat to wall installation
- Self-assembly required

H940 x W1170 x D240mm White micro marble 5030478717556





Search for 'be modern ellenslea' on **diy.com**

bemodern[®]



Alena

micro marble



- Heat output low 1kW/high 2kW
- Front facing convected heat
- Wide screen LED fire, chrome trim
- Realistic glowing log bed
- Flat to wall installation
- Self assembly required

H940 x W1170 x D240mm White micro marble, grey slip 5030478715934





Search for 'be modern alena' on diy.com



Mariano

micro marble

🔝 Electric

- Heat output low 1kW / high 2kW
- Contemporary electric suite in manila micro marble
- Brushed chrome trimmed fire with LED flame effect
- Realistic glowing coal bed
- Flat to wall installation
- Self assembly required

H1045 x W1170 x D300mm Manila micro marble 5030478691993



Search for 'be modern mariano' on diy.com

Evelina micro marble



- Heat output low 1kW/high 2kW
- Front facing convected heat
- Realistic glowing log bed
- Wide screen LED fire, chrome trim
- Flat to wall installation
- · Self assembly required

H940 x W1170 x D240mm White micro marble 5030478715910 Manila micro marble 5030478691986









New

Farlington

🚺 Electric

- Heat output variable up to 2kW
- · Front facing convected heat
- · Realistic glowing log bed
- Latest LED flame technology
- · Flat to wall fix

Fully assembled one box product

H653 x W1370 x D400mm

Ash white & Chalet oak effect 5030478720471





Search for 'be modern farlington' on diy.com

Amwell

- Electric
- Heat output up to 2kW
- Front facing convected heat
- Glowing log bed
- Latest LED flame effect
- 3 flame colour effects and 5 brightness settings
- 7 day programmable thermostatic remote control
- Flat to wall installation
- Fully assembled one box product

H704 x W1270 x D195mm Ash white & oak effect 5030478717280

£740



Search for 'be modern amwell' on $\ensuremath{\textit{diy.com}}$

Camaro grande

- [Electric
- Heat output up to 2kW
- 7 day programmable thermostatic remote
- Flame only effect
- Glowing log bed
- No chimney or recess required
- 5 Flame brightness levels
- Flat to wall installation
- Fully assembled one box product
- H760 x W1320 x D300mm

Pearlescent cashmere/ anthracite 5030478711677





Search for 'be modern camaro' on diy.com

For individual manufacturer's guarantee terms and conditions see page 90. For B&Q guarantee terms and conditions visit diy.com. Your legal rights are not affected.



Panoramic



- Heat output low 1kW/high 1.5kW
- Front facing convected heat
- Glowing pebble effect fuel bed
- Latest LED flame effect
- 5 flame intensity levels, independent of heat
- Flat to wall installation
- Self-assembly required
- H748 x W1080 x D235mm White 5023539022546





Search for 'focal point panoramic' on diy.com



Ashgrove floor standing

6 Electric

- Heat output low 1kW/high 2kW
- Front facing convected heat
- Log, stone and crystal effect fuel bed
- Latest LED flame effect
- 6 colour fuel bed options
- Some assembly required
- 3 Flame intensities
- 7 day programmable timer
- Glass 3 sided panoramic fire
- Flat to wall installation

H734 x W1162 x D300mm Ash white 5030478717501





Search for 'be modern ashgrove' on diy.com



Eggleston

Electric

- Heat output adjustable low 0kW/high 2kW
- Front facing convected heat
- Eco flame
- Glowing log bed
- 3 log flame effect settings
- 7 day timer
- Flat to wall installation
- No assembly required

H802 x W1200 x D295mm White 5060534980471

£620



Search for 'katell eggleston' on diy.com



Hanwell

- 6 Electric
- Heat output up to 2kW
- Front facing convected heat
- Glowing log bed
- Latest LED flame effect
- 3 colour fuel bed option, 5 flame intensity levels
- Flat to wall installation
- Fully assembled one box product

H1150 x W1600 x D260mm Ash white 5030478717303



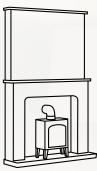
Search for 'be modern hanwell' on diy.com

Tall chimney breast fireplace suites

Get the look of a fully finished chimney breast installation, accentuated by the warm glow of LED.







Charingworth tall chimney breast fireplace suite

6-3

6 Electric

- Heat output low 0.9kW/high 1.8kW
- Front facing convected heat
- Glowing log bed
- Latest LED flame effect
- · Adjustable brightness setting
- LED downlights with grey back panel
- Voice activated top plinth mood lights or remote control
- Works with google assistant & just ask Alexa
- 7 day programmable thermostatic remote control
- TV not supplied
- Adjustable top plinth
- Flat to wall installation
- Self-assembly required

H2200-2500 x W1370x D360mm (available as surround only excludes stove) White & oak effect 5030478717518 **£940**

White & oak effect 5030478717525 (Shown as a suite includes stove)

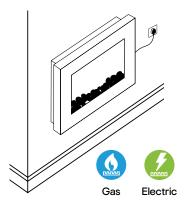


Search for 'be modern charingworth' on diy.com

For individual manufacturer's guarantee terms and conditions see page 90. For B&Q guarantee terms and conditions visit diy.com. Your legal rights are not affected.

Wall hung fires

Wall hung fires are quick and easy to install, with everything you need in one box. Electric wall hung fires simply hang and plug in, with flame effects that you can enjoy without the heat all year round (see page 35). Gas wall hung fires should be installed by a qualified professional (see page 42).







Insito 1000L 1, 2 or 3 sided

🚺 Electric

- Heat output variable up to high 2kW
- 1, 2 or 3 sided inset electric fire for media wall insulation
- Glass fronted
- 6 fuel bed colours
- Orange downlights
- 3 flame brightness settings
- · Loose logs, pebbles & crystals
- Customers to construct own wall / media
 wall to house fire
- 7 day programmable remote control One box product
- H488 x W1035 x D236mm
- 2 sided shown 5030478720488









Camaro petite

Electric

- Heat output up to 2kW
- •7 day programmable thermostatic remote
- Flame only effect • No chimney or recess required
- 3 colour fuel bed options
- 5 Flame intensity levels

H602 x W1100 x D255mm

Matt Cashmere with Anthracite trim 5030478711615

£680



LED bemodern°

Search for 'be modern camaro' on diy.com

Camaro media unit

H270 x W1034 x D300 Matt cashmere 5030478715903





Camaro massimo

Electric

- · Heat output up to 2kW
- 7 day programmable thermostatic remote
- Flame only effect
- No chimney or recess required
- · 3 colour fuel bed options
- 5 Flame intensity levels

H602 x W1390 x D255mm Matt cashmere with anthracite trim 5030478711646





Optimyst Wall Fire

Electric

- Heat output low 1kW/ high 2kW
- Top upward facing convected heat
- Optimyst 3D flame smoke effect
- Glowing Log effect fuel bed
- Independent controllable flame

· Thermostatic control with 2 heat settings H692 x W900 x D172mm Black 5011139061348



Search for 'dimplex optimyst' on diy.com



Phoenix wall fire

🚺 Electric

- Heat output low 1kW/high 2kW
- Upwards facing convected heat
- Crystal effect fuel bed
- Latest LED flame effect
- Smart functionality control from anywhere using your phone H1000 x W500 x D132mm

Black 5054061290707





Search for 'beldray phoenix' on diy.com



Beldray Corsica mirror wall

🚺 Electric

- Heat output low 0.9kW/high 1.8kW
- Upwards facing convected heat
- Glowing log effect fuel bed
- Latest LED flame effect
- 7 day timer

H540 x W800 x D110mm Black 5054061290844

£225



Search for 'beldray corsica' on diy.com



Osmington

🚺 Electric

- Heat output low 0.9Kw/high 1.8kW
- Front facing convected heat
- Glowing log effect fuel bed
- Latest LED flame effect
- H524 x W808 x D141mm
- White 5023539022539

£225



Search for 'focalpoint osmington' on diy.com

For individual manufacturer's guarantee terms and conditions see page 90. For B&Q guarantee terms and conditions visit diy.com. Your legal rights are not affected.





Abington

💋 Electric

- Heat output up to 2kW
- Front facing convected heat
- Slimline wall mounted with flat glass fascia
- 7 Ambient back light colours
- 7 Fuel effects
- Interchangeable fuel bed log/pebbles or crystals

H605 x W900 x D110mm Grey 5030478717358 (Shown) Black 5030478701647





Search for 'be modern abington' on diy.com

Lexington

- Electric
- Heat output low 0.9kW / high 1.8kW
- Heat emits from the bottom
- Glowing log effect fuel bed
- 7 colour side lights
- Adjustable flame brightness
- On screen LED information display
- The built in thermostat allows you to control the temperature of your room

H520 x W600 x D144mm Black 5023539022805

£190



search for 'focal point lexington' on diy.com



Toluca Deluxe Optiflame

🚺 Electric

- Heat output low 1kW/ high 2kW
- Bottom front facing convected heat
- Optiflame LED flame effect
- Glowing fuel bed choice of crystals or pebbles
- Bluetooth speaker
- Choice of colour themes

H540 x W820 x D155mm Black 5011139061935



Search for 'dimplex toluca' on diy.com

Pasadena



H440 x W914 x D127mm Black 5023539022553 Grey 5023539024250 (Shown)



Search for 'focal point pasadena' on diy.com



3 different colour ambient backlights

- Heat output low 0.75kW/ high 1.5kW
- Bottom vented heat
- Freestanding or wall mounted
- Glowing log effect, crystal effect or real pebble fuel bed options
- 4 different, realistic flame options
- 3 different coloured ambient back lights
- Timer control options from 1hr to 8hrs
- Curved glass front



Stand

FOCALPOINT

Rivenhall

🕖 Electric

- Heat output low 1kW/high 2Kw
- Front facing convected heat
- Glowing log effect fuel bed
- Latest LED flame effect
- 3 flame intensity levels H6O0 x W1000 x D265mm Black 5023539026445 White 5023539026438

£440

all a second back



1939

Search for 'focal point rivenhall' on diy.com



Selected products are available for home delivery only to selected locations, restrictions may apply. Delivery charges may apply. For full details see diy.com/customer-support/delivery. Prices correct as of 9 September 2022.

Wight Backsinite



Kovia

🙆 Electric

- Heat output low 1kW/high 2kW
- Patented 3D flame effect
- Flame independent from heat
- · Upward facing convected heat
- Adaptive start control
- Self-assembly required

H500 x W1000 x D135 mm Black 5059340241678



Search for 'Kovia' on diy.com



Lingga

🔝 Electric

- Heat output low 0.95kW/high 1.9kW
- LED flame effect, 3 settings glowing log bed
- Weekly timer
- Thermal safety cut off
- Self-assembly required

H560 x W655 x D135mm Black 3663602672753





Search for 'lingga' on diy.com



Ebony



- Heat output low 1Kw/high 1.5Kw
- Heat emitted from base of fire
- Curved black glass front
- Glowing log effect fuel bed
 5 ambient flame levels

H645 x W548 x D217mm Black Glass 5023539022089

£160



🚺 Gas

• Energy input and heat output fully variable between low 1kW and high 2kW

Curved black glass front

H620 x W520 x D161mm Black Glass 5023539024359





Search for 'focal point ebony' on diy.com

*Energy label range A++ to G

For individual manufacturer's guarantee terms and conditions see page 90. For B&Q guarantee terms and conditions visit diy.com. Your legal rights are not affected.

FOCALPOINT

Vesuvius

🚺 Gas

- Energy input and heat output fully variable between low 1.5kW and high 2.6kW
- Natural stone front
- Top venting heat output
- Instant, variable & comfortable heat
- Catalytic technology & O2 depletion sensor

H385 x W1100 x D180mm Limestone 5023539011458 Black Granite 5023539015531



£820

Search for 'focal point vesuvius' on diy.com

Electric

- Heat output low 1Kw/high 1.5Kw
- Top venting heat output
- Log. pebble or crystal fuel effect
- 3 colour side and fuel bed options
- H385 x W1100 x D180mm

Limestone 5023539022645 Black Granite 5023539022638 (Shown)



FOCALPOINT

- Replace your standard gas fire with a flueless gas fire
- Up to 70% cheaper heating bills compared to equivalent electric fire
- A flueless gas fire will convert 100% of the gas to heat, unlike open coal effect fires which convert as little as 10%+
- Wall mounted gas fire

 no recess required

*Calculation is based on gas consumption running on maximum setting for the Midnight flueless gas fire (2.0kW) compared to a 2kW electric fire. All figures quoted are gross.

+Donnachadh McCarthy, leading eco-consultant, Sunday Times

Black Granite Limestone (Shown)

Shown: Vesuvius black granite electric



Midnight

<u>()</u> Gas

• Energy input and heat output fully variable between low 1.3kW and high 2kW

- Black glass front
- Top venting heat output
- Instant, variable & comfortable heat

Catalytic technology & O2 depletion sensor

H385 x W870 x D168mm

Black Glass 5023539024366



Search for 'focal point midnight' on diy.com



Pinoir

🚺 Gas

- Energy input and heat output fully variable between low 2kW and high 3.5kW
- Black granite frame
- · Top venting heat output
- Instant, variable & comfortable heat
- Catalytic technology & O2 depletion sensor

H600 x W1048 x D158mm Black 5023539011502





FOCALPOINT

Search for 'focal point pinoir' on **diy.com**



Piano

🚺 Gas

 Energy input and heat output fully variable between low 1.5kW and high 2.6kW

- Four piece black glass frame
- Top venting heat output
- Instant, variable & comfortable heat
- Catalytic technology & O2 depletion sensor

H505 x W819 x D169mm Black 5023539024342



Search for 'focal point piano' on diy.com

*Energy label range A++ to G

For individual manufacturer's guarantee terms and conditions see page 90. For B&Q guarantee terms and conditions visit diy.com. Your legal rights are not affected.



Hagen Hole in the wall fire

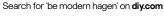


- Heat output low 1kW/high 2kW
- Front facing convected heat
- Inset fire with slim profile finish
- Realistic glowing log bed

H613 x W564 x D164mm Black nickel 5030478715781









Medford

Hole in the wall fire

Electric

• Heat output low 0.95kW/high 1.8kW

- Can be installed in to your wall to create a flush wall finish
- LED flame effect
- Can be used independently from heat

H442 x W610 x D205mm Black 5023539022843 (Shown) Chrome 5025359026025 **£242**

£260



Search for 'focal point medford' on diy.com



Sonar

Hole in the wall fire

- 💋 Electric
- Adjustable heat output low 0kW/high 2kW
- Front facing convected heat
- Eco flame
- 3 Flame settings

H600 x W713 x D148mm Brushed steel 5060534980761





Search for 'katell sonar' on diy.com

Stoves

Stoves are available in gas, electric or solid fuel types. Electric stoves are portable, simply plug in and enjoy (see page 47). Flueless gas stoves should be installed by a qualified professional (see page 55). Solid fuel stoves are more efficient than open fires (see page 58).

Remember to fit a carbon monoxide (CO) detector in the same room as your new solid fuel stove.





- 🛃 Electric
- Heat output low 1kW/high 2kW
- Front facing convected heat
- Ideal for corners & conservatories
- Glowing log bed
- Large chrome handle

H650 x W410 x D410mm Matt black 5030478715811

£340

Search for 'be modern orba' on diy.com

Orba cylindrical stove with log store (shown)

🗾 Electric

- Heat output low 1kW/high 2Kw
- Front facing convected heat
- Glowing log bed
- Latest LED flame effect
- Logs not included

H850 x W410 x D410mm Matt black 5030478717570

£390



Search for 'be modern orba' on diy.com



Electric stoves

These electric stoves are portable, making them perfect for any room in your home. Simply plug in and enjoy the cosy flame effect with or without the heat.

ES2000



Just plug in and feel the glow! It really is that easy – the ES2000 has all the charm of a traditional stove without the cost of installation or ongoing fuel. It also features an energy saving thermostat for temperature control.

- Heat output low 0.95kW / high 1.8kW
- Front facing conected heat
- Optional flame effect
- Glowing log effect fuel bed

| Cream | 5023539014008 |
|----------|---------------|
| Black | 5023539005303 |
| Grey | 5023539014022 |
| Burgundy | 5023539014060 |

H540 x W430 x D285mm



Search for 'focal point es2000' on diy.com



Electric stove pipe

Black cast effect
Emulates a real wood burning stove

H280 x W130 x D230mm 5023539015425 **£26**







Black





ES 3000

Electric

- Heat output low 0.95kW/high 1.8kW
- Front facing convected heat
- Cast iron effect
- Glowing log effect fuel bed

H560 x W510 x D310mm Black 5023539022782











Jazz Optiflame Stove

Electric

- Heat output low 1kW/ high 2kW
- Bottom front facing convected heat
- Optiflame LED flame effect
- Glowing log effect fuel bed
- Independent controllable flame
- Thermostatic control with 2 heat settings

H597 x W510 x D340mm Black 5011139061515 White 5011139061508



Search for 'dimplex jazz' on diy.com







Cardivik



- Heat output low 0.95kW / high 1.8kW
- Burning log sound effect
- Five flame colour & speed settings
- Five brightness intensity settings
- Discreet concealed controls with remote

H558 x W448 x D240mm Black Grey Cream

5023539020009 5023539020023 5023539020016





Search for 'focal point cardivik' on diy.com



Cassia Optiflame stove

Electric

- Heat output low 1kW/ high 2kW
- Bottom front facing convected heat
- Optiflame LED flame effect
- Glowing Log effect fuel bed
- Independent controllable flame
- Thermostatic control with 2 heat settings

H640 x W620 x D390mm Matt black 5011139069672



Search for 'dimplex cassia' on diy.com



Bailey

Electric

- · Heat output up to 2kW
- Electric stove with ultra-realistic flame effect and glowing coal bed
- 7-day programmable remote control
- Timber construction with metal handle
 hinges and feet
- · Flame only setting

H586 x W486 x D292mm Black 5030478701456

£590



Search for 'be modern bailey' on **diy.com**





Torva

🚺 Electric

- Heat output low 0.9kW/high 1.8kW
- Front facing convected heat
- Glowing log bed
- Lightweight, easy to install
- Some assembly required

H528 x W445 x D272mm Cream 5030478715842 French grey 5030478715118 Black 5030478701586

£180



Search for 'be modern torva' on diy.com



Decorative flue pipe

Perfect match for Torva

H195 x W122 x D195mm Cream 5030478715866 French grey 5030478715880 Black 5030478715514 Also see page 87

£24 bemodern°

Search for 'be modern flue pipe' on diy.com

Grand Optimyst

💋 Electric

- Heat output low 1kW/ high 2kW
- Bottom front facing convected heat
- Optimyst 3D flame smoke effect
- Glowing Log effect fuel bed
- Independent controllable flame

• Thermostatic control with 2 heat settings H660 x W620 x D390mm

| Noir 5011139054074 | £720 |
|-----------------------------|------|
| Creme 5011139054081 | £720 |
| Matt graphite 5011139064585 | £720 |

Rouge 5011139053633 (Shown)



Search for 'dimplex optimyst' on diy.com







Noir

Matt graphite C

Creme



Hemsworth



- Heat output up to 2kW
- Front facing convected heat
- Glowing log effect fuel bed
- Latest LED flame effect
- 5 flame intensity settings
- Remote control option

H618 x W570 x D205mm Black 5030478701616







Gothenburg

Electric

- Heat output low 1kW/high 2kW
- Front facing convected heat
- Glowing log effect fuel bed
- Latest LED flame effect

H558 x W436 x D237mm Black 5023539022799









Colours available from December 2022

Akershus



- Heat output low 0.95kW/high 1.85kW
- Bottom facing convected heat
- Glowing log bed
- Cast effect finish
- Adjustable thermostat
- Adjustable flame brightness

H548 x W415 x D280mm Green 5063022028396 Black 3663602911128 Cream 5063022028419 Grey 5063022028426

Blue 5063022028402



Search for 'akershus' on diy.com











Optimyst stove

🚺 Electric

- Heat output low 1kW/ high 2kW
- Bottom front facing convected heat
- Optimyst 3D flame smoke effect
- Glowing Log effect fuel bed
- Thermostatic control with 2 heat settings

H620 x W480 x D300mm Black 5011139045348



Glass side panels enable 3 sided view

Malmo

💋 Electric

Heat output low 0.95kW/high 1.8kW

- Front facing convected heat
- Cast iron effect
- With glass sides
- Glowing log effect fuel bed

H548 x W390 x D260mm Black 5023539026001



Search for 'focal point malmo' on diy.com





Wimslow

💋 Electric

- Heat output up to 2kW
- Front facing convected heat
- Latest LED flame effect
- 5 Flame intensity levels
- 7 colour fuel bed options

H585 x W550 x D297mm Black 5030478717068 Grey 5030478717037



Search for 'be modern wimslow' on diy.com









Weybourne

🚺 Electric

- Heat output low 0.95 kW/high 1.8 kW
- Front facing convected heat
- Glowing log effect fuel bed
- Latest LED flame effect
- Dimmer control high to low

H670 x W635 x D360mm Black 5023539026452 Sage grey 5023539026469



Search for 'focal point weybourne' on diy.com

FOCALPOINT

- Up to 70% cheaper heating bills compared to equivalent electric fire
- A flueless gas fire will convert 100% of the gas to heat, unlike open coal effect fires which convert as little as 10%**
- · No chimney, flue or hearth required
- Can be installed on a laminate floor
- Gas fires should be installed by a Gas Safe registered engineer
- Instant, variable, comfortable heat
- Energy rated Class A
- Catalytic technology & incorporated safety features
- Easy to use front facing slide control system
- Detailed log effect fuel bed
- Available in three styles and three colours

*Calculation is based on gas consumption running on maximum setting for the Midnight flueless gas fire (2.0kW) compared to a 2kW electric fire. All figures quoted are gross. **Donnachadh McCarthy, leading eco-consultant, Sunday Times



Svelvik Gas stoves

FOCALPOINT

🚺 Gas

- Heat output Gas low 1.5kW/high 3.1kW
- Front facing converted heat
- No assembly required

H637 x W645 x D320mm



Search for 'focal point svelvik' on $\ensuremath{\textit{diy.com}}$



White

Gas





Black Gas 5023539021051



Burgundy Gas 5023539024328

FOCALPOINT



Dalvik

FOCALPOINT

🚺 Gas

- Heat output Gas low 1.5kW/high 3.1kW
- Top venting converted heat
- No assembly required
- H632 x W634 x D385mm





Search for 'focal point dalvik' on diy.com

White (shown) Gas 5023539021006





Burgundy Gas 5023539024304

5023539020993



Leirvik

FOCALPOINT

Gas



• Heat output Gas low 1.5kW/high 3.1kW

- Top venting converted heat
- No assembly required

H632 x W634 x D385mm



Search for 'focal point leirvik' on diy.com

Black (shown) Gas 5023539021013



Burgundy

Gas

White 5023539024281 Gas



5023539021020

Solid fuel stoves

Solid fuel stoves are ultra clean burning with low emissions, full multifuel capability is standard, providing 80% plus efficiency. With an extra powerful air wash system and patented tertiary air system they are DEFRA Exempt for burning wood in smokeless zones.



*Energy label range A++ to G For individual manufacturer's guarantee terms and conditions see page 90. For B&Q guarantee terms and conditions visit diy.com. Your legal rights are not affected.

Suncrest


Solid fuel

- Heat output low 3.8kW/high 5kW
- Front facing convected heat
- Excludes flue pipe

H520 x W358 x D282mm Fully EcoDesign Black 5060534980778 **£720**

H560 x W358 x D282mm High Line EcoDesign Black 5060534980792 **£790**





Search for 'katell suncrest' on diy.com

Products are available for Home Delivery only to selected locations. Restrictions apply. For delivery charges see div.com. For guarantee terms and conditions see page 90. This does not affect your legal rights. Prices correct as of 15 October 2021. Shown: 5060534980778

Inset fires

Electric inset fires are easy to install as they don't require a chimney or flue. You can operate the flame independently giving a warm ambience without the heat. Whatever your flue type we have a solution to meet your gas inset fire requirements. Complete the look with surrounds, back panels and hearths (from page 66).



Ekon

💋 Electric

- Heat output low 1kW/high 2kW
- Front facing convected heat
- Modern flat glass fronted electric fire
- Glowing log bed

H608 x W509 x D160mm



Search for 'be modern ekon' on diy.com





Black nickel effect

Chrome

For individual manufacturer's guarantee terms and conditions see page 90. For B&Q guarantee terms and conditions visit diy.com. Your legal rights are not affected.

Edana

6 Electric

- Heat output up to 2kW
- Modern curved glass fronted electric fire
- Front facing convected heat
- Glowing coal bed
 Solid metal fret
- 7 day programmable remote
- 75mm rebate fits most surrounds

H612 x W510 x D172mm



Search for 'be modern edana' on diy.com



Chrome



Black nickel

Helmsdale Optiflame

🚺 Electric

- Heat output low 1kW/ high 2kW
- •Top upward facing convected heat
- Optiflame LED flame effect
- Glowing fuel bed choice of coal, logs & crystals
- Thermostatic control with 2 heat settings

H613 x W517 x D180mm



Search for 'dimplex helmsdale' on diy.com



Chrome effect



Brass effect

Kempton

🚺 Electric

- Heat output up to 2kW
- Front facing convected heat
- 3D log effect behind smoked glass for ultra realism
- Latest LED flame effect
- 7 colour fuel bed option
- 5 Flame intensity levels

Both sizes available in chrome or black nickel 16" H593 x W509 x D110mm

22" H603 x W661 x D110mm



Search for 'be modern kempton' on diy.com







Black nickel 16"



Chrome effect

Gorstan Optiflame

🚺 Electric

• Heat output low 1kW/ high 2kW

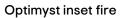
- •Top upward facing convected heat
- Optiflame LED flame effect
- Glowing fuel bed Choice of coal, logs, crystals & pebbles
- Thermostatic control with 2 heat settings
- Varable flame brightness with choice of blue flame

H613 x W517 x D195mm

£340

🚺 🗟 🔊 🖬 XDimplex

Search for 'dimplex gorstan' on diy.com



🚺 Electric

- Heat output low 1kW/ high 2kW
- •Top upward facing convected heat
- Optimyst 3D flame smoke effect
- Glowing Log effect fuel bed
- Independent controllable flame
- Thermostatic control with 2 heat settings

H620 x W520 x D231mm Brass effect 5011139045324

Chrome effect 5011139045331



Search for 'dimplex optimyst' on diy.com



Chrome

Fremont

6 Electric

- Heat output low 1kw/high 2kw
- Front facing convected heat
- Contemporary style glowing log bed
- LED flame technology, long life and low energy consumption

H610 x W514 x D164mm



Search for 'be modern fremont' on diy.com



Chrome effect

Zamora Optiflame freestanding fire

🚺 Electric

- Heat output low 1kW/ high 2kW
- Top upward facing convected heat
- Optiflame LED flame effect
- Glowing fuel bed choice of coal or pebbles
- Thermostatic control with 2 heat settings H665 x W603 x D226mm

£192



Search for 'dimplex zamora' on diy.com



Brass effect



Chrome effect

For individual manufacturer's guarantee terms and conditions see page 90. For B&Q guarantee terms and conditions visit diy.com. Your legal rights are not affected.

FOCALPOINT

Lycia

6 Electric

- Heat output low 1kW/ high 2kW
- Front facing convected heat
- Black cast effect frame and front with chrome details
- Inset or freestanding spacer frames included
- · Electric option includes a spacer
- H635 x W530 x D166mm



Search for 'focal point lycia' on diy.com



Black / Brass effect



Black / Chrome

Arch

full depth gas fire

- Heat output low 1.9kW / high 3.8kW
- Coal effect fuel bed

H596 x W485 x D180mm

£370

Search for 'focal point arch' on **diy.com**



H596 x W485 x D180mm

• With multiple control options Finger slide & remote available



Satin chrome effect



Black

Blenheim

- Electric fires includes spacer frame for flat to wall or recessed installation
- · Gas fires available with fingerslide or remote options
- · See diy.com 'focal point blenheim' for heat outputs

F)



Full depth

H590 x W480 x D108mm

H590 x W480 x D180mm

REF 1 2

High efficiency H590 x W485 x D125mm



H592 x W482 x D114mm Reflection in black



From **£168**



Search for 'focal point

blenheim' on diy.com







Finger slide & remote



ot

Brass effect

To shop inset fires visit diy.com

Black

Finsbury Other models below available see diy.com for full details and pricing

· Electric fires include spacer frame for flat to wall or recessed installation

- · Gas fires available with Fingerslide or remote options
- · See diy.com 'focal point finsbury' for heat outputs





LED

Multi flue H596 x W485 x D108mm



Full depth H596 x W485 x D180mm Also available as finger slide & remote



FOCALPOINT

H596 x W485 x D114mm Reflection version also available



Search for 'focal point finsbury' on **diy.com**



Black



Satin chrome effect

Langham Other models below available see diy.com for full details and pricing

- Electric fires include spacer frame for flat to wall or recessed installation
- · Gas fires available with Fingerslide or remote options
- · See diy.com 'focal point langham' for heat outputs



Electric H605 x W510 x D114mm

LED

Multi flue H605 x W510 x D108mm Finger slide & remote available



Full depth H605 x W510 x D180mm



£236



Search for 'focal point langham' on **diy.com**



Gas - Chrome effect



Electric - Chrome effect Electric - Chrome effect reflections

Combining a surround with laminate enables it to be used with gas or electric fires, dependent upon your existing flue For individual manufacturer's guarantee terms and conditions see page 90.

For B&Q guarantee terms and conditions visit diy.com. Your legal rights are not affected.

FOCALPOINT

Lulworth

- · Electric fires include spacer frame for flat to wall or recessed installation
- · Gas fires available with Fingerslide or remote options
- · See diy.com 'focal point lulworth' for heat outputs

F)

🚺 Gas Multi flue

Full depth

REF 1 2



H592 x W482 x D114mm



H590 x W480 x D180mm



Search for 'focal point lulworth' on diy.com



Gas - Stainless Steel

10



Electric - Stainless Steel reflections

Soho

- · Electric fires include spacer frame for flat to wall or recessed installation
- · Gas fires available with Fingerslide or remote options
- · See diy.com 'focal point soho' for heat outputs



Electric

Multi flue H596 x W485 x D108mm



Full depth H596 x W485 x D180mm







H596 x W485 x D114mm

LED MC

Search for 'focal point soho' on diy.com



Black



Chrome effect

High efficiency H590 x W480 x D125mm

Ø 🕅 11 21 🚮 🖸

From £210



Surround sets and surrounds

Choose from painted, wood or micro marble, with a complete surround set. Or create your own look by choosing a surround, then adding a matching or contrasting back panel and hearth. (see page 74). See pages 76 for details on how to combine the surrounds with your fire.

Surround sets for stoves

(Can be used for inset fires with a spacer, excludes the fire)



Charing



- Surround set excludes stove • Suitable for electric stoves only
- Under mantel lighting
- Under mantel lighting
- Complete with back panel and hearth
- Pre-cut wiring hole in back panel
- Supplied fully assembled
- Flat to wall fix

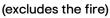
H1150 x W1370 x D360mm Ash white & chalet oak effect 5030478717013

£620

Search for 'bemodern charing' on diy.com

bemodern°

Surround sets for stoves





Emmbrook



- · Suitable for electric stoves only
- Under mantel lighting
- · Complete with back panel and hearth
- Flat to wall fix
- · Supplied fully assembled
- H1115 x W1220 x D350mm Grey & slate effect 5030478717211

£580

Search for 'be modern emmbrook' on diy.com



Eastcote

- · Suitable for electric stoves only
- Under mantel lighting
- · Complete with back panel and hearth
- Flat to wall fix
- · Supplied fully assembled

H1115 x W1220 x D350mm

Grey & slate effect 5030478717105

£580

Search for 'be modern eastcote' on diy.com



Attley stone effect



- Suitable for electric stoves only
- Under mantel lighting
- Complete with back panel and hearth
- Flat to wall fix
- · Supplied fully assembled
- H1058 x W1070 x D350mm
- Stone anthracite & oak effect 5030478715545

£470

Search for 'be modern attley' on diy.com



 \mathbf{M}

Attley oak veneer

- · Suitable for electric stoves only
- Under mantel lighting
- · Complete with back panel and hearth
- Flat to wall fix
- Supplied fully assembled
- H1058 x W1070 x D350mm Black & oak veneer 5030478715576

£460

Search for 'be modern attley' on diy.com



Nightwood

- · Suitable for electric stoves only
- · Inglenook surround with Chicago concrete effect back panel
- · Complete with under mantel lights
- · Flat to wall fix
- Supplied fully assembled

H1075 x W1220 x D360mm

Ash white & chicago concrete 5030478715439

£560

Search for 'be modern nightwood' on diy.com





Templeton



Inglenook surround

- Suitable for electric stoves
- · Complete with back panel and hearth
- · Complete with under mantel lights
- · Flat to wall fix
- Supplied fully assembled

H1126 x W1220 x D350mm Soft white, stone 5030478715620

£520

Search for 'be modern templeton' on diy.com

Surround sets for stoves



Lashenden slate

· Suitable for electric fires and stoves only

(3

- · Real slate back panel
- · LED downlight
- Assembly required

H1091 x W1250 x D430mm Real slate back panel 5023539027244

£298

Search for 'focal point lashenden' on diy.com



- · Suitable for electric fires and stoves only
- LED downlight
- · Assembly required

H1091 x W1250 x D380mm Black 5023539026407

£264

Search for 'focal point lashenden' on diy.com



Innsworth

· Suitable for electric fires and stoves only

- · Assembly required
- · Complete with back panel and hearth

H1091 x W1250 x D380mm Cream 5023539026391



Search for 'focal point innsworth' on diy.com



New

Fontwell metro tile

- · Micro marble inglenook surround, with back panel and hearth
- Metro tile effect back panel
- LED under mantel lighting
- · Flat to wall fix
- · Some assembly required
- H1125 x W1270 x D400mm

White marble with cashmere back panel 5030478720495

£860

Search for 'be modern fontwell' on diy.com



New

 $(\mathbf{0})$

Fontwell sage green

- · Micro marble inglenook surround,
- with back panel and hearth • LED under mantel lighting
- · Flat to wall fix
- · Some assembly required
- H1125 x W1270 x D400mm

White marble with sage green slatted back panel 5030478720501

£860

Search for 'be modern fontwell' on diy.com



Fontwell white & grey 🛈 🔟



Micro marble

- · Suitable for electric stoves only
- With under mantel lighting
- · Some assembly required
- · Flat to wall fix
- · Complete with herringbone back panel and hearth

H1125 x W1270 x D400mm White marble & Grey herringbone 5030478717341

£810

Search for 'be modern fontwell' on diy.com



Northolt

· Suitable for electric fires and stoves only

· Assembly required

· Complete with back panel and hearth

H1091 x W1250 x D380mm

White 5023539026421

£186

Search for 'focal point northolt' on diy.com



sets for inset fires

Micro marble surround

(1

Adriana

- · Manila marble surround with with matching back panel and hearth with tudor arch
- · Complete surround with back panel
- Standard lipped hearth
- · Some assembly required
- H1070 x W1170 x D400mm

Manila Micro Marble with lights 5030478683011

£620

Search for 'be modern adriana' on diy.com



Perlita



- Manila micro marble surround with matching back panel and hearth Some assembly required
- H1055 x W1220 x D400mm

Also available

White marble surround with lights 5030478716047 £690

Manila micro marble with lights (Shown) 5030478683028 £690

£690

Search for 'be modern perlita' on diy.com





Fontwell slate effect 🔘 🄟

- Micro marble
- · Suitable for electric stoves only
- With under mantel lighting
- · Some assembly required
- · Flat to wall fix
- · Complete with Slate effect back panel and hearth

H1125 x W1270 x D400mm White marble & slate effect 5030478717129

£820

Search for 'be modern fontwell' on diy.com



Midland

- · Some assembly required
- Micro marble surround with matching back panel and hearth

H1045 x W1168 x D400mm

Also available

White micro marble with lights (Shown) 5030478716061 £620 Manila micro marble with lights 5030478682977

£620

Search for 'be modern midland' on diy.com

Combining a surround with laminate enables it to be used with gas or electric fires, dependent upon your existing flue



Annabelle

- Manila micro marble surround, featuring gentle waved arch
- · Complete with surround, back panel and hearth
- Some assembly required

H1070 x W1170 x D400mm Manila Micro Marble with lights 5030478682991

£620

Search for 'be modern annabelle' on diy.com



Lauretta

- · White marble with grey slips
- Rebate 115mm
- · Complete with surround, back panel and hearth
- · Some assembly required
- H1075 x W1170 x D400mm White marble 5030478715200

£570

Search for 'be modern lauretta' on div.com



Tahlia



- Manila micro marble surround with lights
- · Complete with surround, back panel and hearth
- · Some assembly required H1070 x W1170 x D400mm
- 5030478683004

£620

Search for 'be modern tahlia' on diy.com



Oslo

- Traditional manila micro marble surround
- · Sculpted tudor arch design set into a stepped Square profile
- · Complete with back panel and standard lipped hearth
- · Ideal for gas or electric fires · Some assembly required
- H1125 x W1295 x D400mm
- Manila micro marble surround set 5030478682953

£720

Search for 'be modern oslo' on diy.com



Whitburn

5030478691092

£690

Timber surround complete with

Some assembly required

H1131 x W1220 x D400mm

· Includes under mantle lights

Whitburn surround stone set

White micro marble back panel and hearth

Search for 'be modern whitburn' on diy.com

 $(\mathbf{0})$







Timber surround complete with White micro marble back panel and hearth

- Some assembly required
- Includes under mantle lights

Search for 'be modern whitburn' on diy.com





| Combining a surround with laminate enables it to be used with gas or electric fires, dependent upon your existing flue |
|-----------------------------------------------------------------------------------------------------------------------------------|
| Selected products are available for home delivery only to selected locations, restrictions may apply. Delivery charges may apply. |

Nebraska

Classic arch

White 5023539014251

£162

· Self-assembly required

H1120 x W1300 x D185mm

Search for 'focal point nebraska' on diy.com

For full details see div.com/customer-support/delivery. **Prices correct as of 9 September 2022.**

. .

Surrounds for electric 🙆 🛃

(Gas only suitable with laminate back panel)





FOCALPOINT



Montana

• Self-assembly required H1041 x W1212 x D197mm White 5023539016965

Woodthorpe

5023539013957

White

£198

. . .

· Self-assembly required

H1126 x W1375 x D180mm

Search for 'focal point woodthorpe' on diy.com

£218

Search for'focal point montana' on diy.com

Charlottesville

• Self-assembly required H1172 x W1340 x D185mm White 5023539013810

£218 Search for 'focal point charlottesville' on diy.com

Regent

White satin finish surround
 Self-assembly required
H1022 x W1100 x D185mm
White
5023539013971

£218

Search for 'focal point regent' on diy.com



Wichita

 Self-assembly required H1030 x W1170 x D150mm White 5023539013872

£162

Search for 'focal point wichita' on diy.com

71

Surrounds for electric fires & stoves 🙆



(Gas only suitable with laminate back panel)



Firbeck

• Self-assembly required H1041 x W1212 x D197mm Oak veneer 5023539026377

£158

Search for 'focal point firbeck' on diy.com



Firbeck

£158

 Self-assembly required H1041 x W1212 x D197mm Grey effect 5023539026384

Search for 'focal point firbeck' on **diy.com**

Montana

• Self-assembly required H1041 x W1212 x D197mm Grey 5023539024120

£262

Search for'focal point montana' on diy.com



Montana

Self-assembly required

H1041 x W1212 x D197mm Grey and oak effect 5023539026100

£218

Search for'focal point montana' on diy.com



Maine

Veneered finish
 Self-assembly required
H1041 x W1212 x D197mm
Grey. oak effect
5023539026094

£192

Search for 'focal point maine' $\ensuremath{\textbf{on diy.com}}$

Charlottesville • Self-assembly required H1172 x W1340 x D185mm Oak veneer 5023539013797

£278

Search for 'focal point charlottesville' on diy.com



Mini mercia

Oak effect surround
Self-assembly required

H1172 x W1220 x D210mm Oak veneer

5023539013452 **£218**

Search for 'focal point mini mercia' **on diy.com**



Michigan

Veneered finish

• Self-assembly required H1041 x W1212 x D197mm

Driftwood veneer 5023539026117

£192

Search for 'focal point michigan' on **diy.com**



Nebraska

- Self-assembly required
- Classic arch
- H1120 x W1300 x D185mm Walnut veneer 5023539013834

£182

Search for 'focal point nebraska' on diy.com



Wichita

• Self-assembly required H1030 x W1170 x D150mm Walnut effect 5023539013896

£158

Search for 'focal point wichita' on diy.com



Charlottesville

• Self-assembly required H1172 x W1340 x D185mm Unfinished pine veneer 5023539013773

£218

Search for 'focal point charlottesville' on diy.com

Nebraska

Pine veneer

£178

5023539026537

Search for 'focal point nebraska' on **diy.com**

· Self-assembly required

H1120 x W1300 x D185mm



Durham

- Self-assembly required
- Wooden surround with corbel detail H1143 x W1340 x D203mm Waxed Solid Pine 5023539013438

£218

Search for 'focal point durham' on diy.com



Woodthorpe

• Self-assembly required H1126 x W1375 x D180mm Unfinished Pine Veneer 5023539013919

£168

Search for 'focal point woodthorpe' on diy.com



Nebraska • Self-assembly required

• Classic arch H1120 x W1300 x D185mm





Search for 'focal point nebraska' **on diy.com**

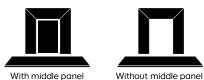
Combining a surround with laminate enables it to be used with gas or electric fires, dependent upon your existing flue



Back panels & hearths

Back panels and hearths come in a choice of micro marble and granite or reversible laminate finishes. Available in a range of beautiful colours and effects, there's something which will complement your fire and surround perfectly. There's also stylish fireside accessories to complete your new look. For more information search for 'back panels and hearths' on **diy.com**

The back panel and hearth sets below are provided in 5 parts, you can assemble the back panel with the middle panel to create a solid back panel with a small plug cut out for an electric stove or without the middle panel to inset a traditional electric fire.








MDF Back panel & hearth set

H980 x W1250 x D380mm Black 5023539026490

£198



MDF Back panel & hearth set

H980 x W1250 x D380mm White 5023539026506

£198





MDF Back panel & hearth set

H980 x W1250 x D380mm Slate effect 5023539026513





MDF Back panel & hearth set

H980 x W1250 x D380mm White marble effect 5023539026520



Reversible laminate back panel & hearths

Please note that these need to be cut to fit your stove or inset fire. These hearths require a hearth tray.



 Slate/alabaster effect

 Back panel H930 x W930 x D30mm

 5023539024199
 £52

 Hearth H1334 x W362 x D30mm

 5023539024205
 £38



 Sandstone/limestone effect

 Back panel
 H930 x W930 x D30mm

 5023539026124
 £52

 Hearth
 H1334 x W362 x D30mm

 5023539026131
 £38



 Granite/stone effect

 Back panel H930 x W930 x D30mm

 5023539026148
 £52

 Hearth H1334 x W362 x D30mm

 5023539026155
 £38

Hearth trays



Real oak veneer H50 x W1370 x D380mm H50 x W1250 x D380mm

5023539024175 5023539024182

£54

£52



Black MDF hearth for use with electric stoves



£52

H50 x W800 x D380mm Black 5023539022874

Combining a surround with laminate enables it to be used with gas or electric fires, dependent upon your existing flue





Mix and match Fire and surround sets

Whether you choose gas or electric there is a mix and match option for you. In this section we've matched inset or stove fires with a selection of surround sets.



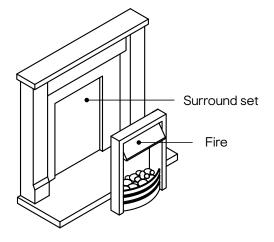


1. Choose your fire, either stove or inset

2. Select your surround set.



Design your dream fireplace See your dream fireplace come to life in 3D with our online design tool. Search for 'fireplace builder' on **diy.com**



Arch with Adriana surround set

Other models below available see diy.com for full details and pricing



Model shown

Fire

Arch chrome effect full depth gas fire Chrome effect

See page 63 H596 x W485 x D180mm 5023539005037

£370

Search for 'focal point arch' on diy.com



Surround set

Μ

Adriana

H1070 x W1170 x D400mm

- Some assembly required
 - Manila marble surround with tudor arch
 - Complete surround with back panel
 - Suitable for gas & electric fires
 - Standard lipped hearth

Manila Micro Marble with lights 5030478683011

£620

Search for 'be modern adriana' on diy.com

Edana with Lauretta surround set

Other models below available see diy.com for full details and pricing



Model shown

Fire

Edana

See page 61 H612 x W510 x D175mm Also available in chrome finish Black nickel effect 5030478715699

£380

Search for 'be modern edana' on diy.com



Surround set



Lauretta

White marble 5030478715200 H1075 x W1170 x D400mm

- · Some assembly required
- White marble with grey slips
- Rebate 115mm

£570

Search for 'be modern lauretta' on **diy.com**

Torva with Charing surround set

Other models below available see diy.com for full details and pricing



Model shown

Fire

Torva electric stove

See page 51 H528 x W445 x D272mm Also available in cream & french grey Black 5030478701586

£180

Search for 'be modern torva' on diy.com



Decorative flue pipe See page 87 Also available in cream & french grey H195 x W122 x D195mm Black 5030478715514

£24

Surround set



Charing

H1150 x W1370 x D360mm Complete with back panel and hearth

- Includes under mantle lights
- Suitable for electric stoves only
- Supplied fully assembled

Charing white and oak effect surround set 5030478717013

£620

Search for 'be modern charing' on diy.com

Wimslow with Emmbrook surround set

Other models below available see diy.com for full details and pricing



Model shown

Fire

Wimslow electric stove

See page 54 H585 x W550 x D297mm Also available in black

Grey 5030478717037

£380

Search for 'be modern Wimslow' on diy.com



Surround set



Emmbrook

H1115 x W1220 x D350mm Complete with back panel and hearth

- Includes under mantle lights
- Suitable for electric stoves only
- Supplied fully assembled

Emmbrook grey and slate effect surround set 5030478717211

£580

Search for 'be modern emmbrook' on diy.com

Bailey with Fontwell surround set

Other models below available see diy.com for full details and pricing



Model shown

Fire

Bailey electric stove

See page 50 H586 x W486 x D292mm Black 5030478701456

£590

Search for 'be modern bailey' on diy.com



Decorative flue pipe See page 87 Also available in cream & french grey H195 x W122 x D195mm Black 5030478715514

£24

Surround set

New

Fontwell metro tile

- Micro marble inglenook surround,
- with back panel and hearth
- LED under mantel lighting
- Flat to wall fix
- Some assembly required

H1125 x W1270 x D400mm

White marble with cashmere back panel 5030478720495

£860

Search for 'be modern fontwell' on diy.com

Wimslow with Fontwell surround set

Other models below available see diy.com for full details and pricing



Model shown

Fire

Wimslow electric stove

See page 54 H585 x W550 x D297mm Also available in grey Black 5030478717068

£380 stove only

Search for 'be modern Wimslow' on diy.com



Decorative flue pipe See page 87 Also available in cream & french grey H195 x W122 x D195mm Black 5030478715514

£24

Surround set

New

Fontwell sage green



- Micro marble inglenook surround, with back panel and hearth
- LED under mantel lighting
- Flat to wall fix
- Some assembly required

H1125 x W1270 x D400mm

White marble with sage green back panel 5030478720501

£860

Search for 'be modern fontwell' on diy.com

Mix and match **Create your own fireplace**

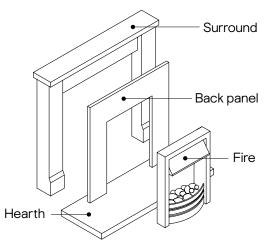
Whether you choose gas or electric there is a mix and match option for you. In this section we've matched our inset or stove fires with a selection of surrounds, back panels and hearths (and hearth trays if required) See page 65-74.



- 1. Choose your fire, either stove or inset
- 2. Select your surround
- 3. Match up with a back panel
- 4. Finish off with a co-ordinating hearth (and tray if required)



Design your dream fireplace See your dream fireplace come to life in 3D with our online design tool. Search for 'fireplace builder' on diy.com



Blenheim with Mini Mercia surround

Other models below available see diy.com for full details and pricing



Model shown

Fire

Blenheim electric fire

See page 63 H590 x W485 x D180mm Brass effect 5023539022027

£168

Search for 'focal point blenheim' on diy.com



Surround



Mini mercia

Suitable for electric and gas fires

Assembly required

H1172 x W1220 x D210mm Oak veneer 5023539013452

£218

Search for 'focal point mini mercia' on diy.com

MDF back panel & hearth set

H980x W1250 x D380mm Black 5023539026490

£198

Search for 'back panels and hearths' on diy.com

Cardivik with Regent surround

Other models available see diy.com for full details and pricing



Model shown

Fire

Cardivik electric stove See page 49 H558 x W448 x D240mm Black 5023539020009

£160 Search for 'focal point cardivik' on **diy.com**



Surround

Regent • Assembly required H1022 x W1100 x D185mm White 5023539013971

£218

Search for 'focal point regent on diy.com

MDF back panel & hearth set

H980 x W1250 x D380mm White marble effect 5023539026520

£198

Search for 'back panels and hearths' on diy.com

Gothenburg with Nebraska surround

Other models below available see diy.com for full details and pricing



Model shown

Fire

Gothenburg

See page 52

H558 x W436 x D237mm Black 5023539022799

£280

Search for 'focal point gothenburg' on diy.com



Surround

Nebraska

Classic arch
 Self-assembly required
H1120 x W1300 x D185mm
White
5023539014251

£162

Search for 'focal point nebraska' on diy.com

Reversible laminate back panel & hearths

Granite/stone effect

Back panel H930 x W930 x D30mm 5023539026148

£52

Hearth H1334 x W362 x D30mm 5023539026155

£38

Search for 'back panels and hearths' on diy.com

Fireside accessories



9" Shovel 5015772192018 £6



Spark guard Black 5015772185515 £18



Coal hod Black 5015772185027 £20



Stove fan 5015772193008 £37



Willow log basket 5015772199901





Kubu log basket 5015772196016





Lined log basket 5015772899887





Log bag 5015772892802

£12



Fireside starter set 5015772190960





Companion set Black 5015772185430





Electric stove pipe H280 x W130 x D230mm Black 5023539015425





Decorative flue pipe

Perfect match for Torva stove on page 51

H195 x W122 x D195mm Cream 5030478715866 French grey 5030478715880 Black 5030478715514





Fireside accessories

Black



Pewter effect



| 1 Logs and kindling s Black 5015772181609 | et £32 |
|-----------------------------------------------------------------------------------------------------------------------------------------------|------------|
| Matchstick holder Matchstick holder with str Matches not included Black 5015772198836 | iker £6 |
| 3 Curved fire screer Black 5015772188387 | ו £34 |
| Loop top companion set Black 5015772399004 | £24 |
| 5 Coal chute Black 5015772179347 | £22 |
| 6 Ornate log holder Black 5015772187366 | £32 |

| 1 Logs and kindling Pewter effect 5015772181616 | set £34 |
|----------------------------------------------------------------------------------------------------------------------------------------------------|------------|
| Matchstick holde Matchstick holder with s Matches not included Pewter effect 5015772181753 | - |
| 3 Curved fire scree Pewter effect 5015772181746 | en £36 |
| Loop top companion set Pewter effect 5015772181739 | £26 |
| 5 Coal chute Pewter effect 5015772188141 | £24 |
| Ornate log holder Pewter effect 5015772487367 | r £34 |

Copper effect



Brass effect



| Logs and kindling set Copper effect | |
|-------------------------------------------------------------------------------------------------------------------------------------------------------|-------------------|
| 5015772181630 | £34 |
| Matchstick holder Matchstick holder with str Matches not included Copper effect 5015772181654 | iker £6 |
| 3 Curved fire screen Copper effect 5015772181678 | 1 £36 |
| Loop top companion set Copper effect 5015772181661 | £26 |
| Coal chute Copper effect 5015772181685 | £26 |
| 6 Ornate log holder Copper effect 5015772181692 | £34 |

| | Logs and kindling s | et |
|---|-------------------------------------------------------------------------------------------------------------------------------------------------------|------------|
| | Brass effect 5015772181623 | £34 |
| | Matchstick holder Matchstick holder with stri Matches not included Brass effect 5015772181647 | iker £6 |
| | 3 Curved fire screen | 1 |
| | Brass effect 5015772181777 | £36 |
| | Loop top companion set Brass effect 5015772181760 | £26 |
| | 5 Coal chute | |
| 1 | Brass effect 5015772184488 | £24 |
| | Ornate log holder Brass effect 5015772587364 | £34 |

Helping you shop

From ordering and delivery to finance options, there's everything here to help you create a home you love. For full terms and conditions, please visit diy.com. Your statutory rights are not affected.



Fire product guarantees

For full guarantee terms and conditions visit -

UP

www.beldray.com/ guarantee-registration.html

Katel https://www.katell.co.uk/ terms-and-conditions/

Bemodern www.diy.com//bemodern-guarantee

Dimplex www.dimplex.co.uk/terms www.valor.co.uk/terms

Focal Point http://www.focalpointfires.co.uk/products/faqs/ guarantee/

Slemcka https://www.houseandhomestyle.co.uk/slemckawarranty/

B&Q Kingfisher https://www.diy.com/ customer-support/policies/terms/

This does not affect your legal rights.

Ordering and delivery

Available for home delivery

Selected items are available to order for delivery direct to your home. Available for selected locations, restrictions apply Delivery charges may apply. See diy. com for further details. When buying on diy.com we'll tell you the delivery time during the checkout. If ordering in store please ask.

Store delivery service

If you're not able to get your items home from store why not use our store delivery service? This service enables you to have your items delivered to the ground floor of choice in your home. Ask your local store for details on their delivery area. Charges apply.

Van hire

B&Q has teamed up with Hertz 24/7 to offer you a convenient hourly van hire service to take your purchases home. In three easy steps you could be driving your van home from any of our participating stores.*

In order to drive, you must be over the age of 21 and have held your licence for at least a year. You also need to hold a credit or Visa debit card in your own name. Registration is simple and you can be on the road in minutes!

*Participating stores only. Please visit our store locator on diy.com to see if your nearest store is participating. Terms and conditions apply click please visit www.hertz247.com/bq for further details. †Applies to selected products and locations only. Restrictions apply. Check diy.com for availability.

Finance it your way

Interest Free Credit Spread the cost of your whole heating project over a term to suit you

Spend £250 for 3 months or £500 for 6 months on Fires and Heating projects - 0% APR representative. Please see div.com/finance for more details. Credit subject to status. We reserve the right to remove this offer at any time.

B&Q Limited acts as a credit broker, authorised and regulated by the Financial Conduct Authority (FRN 712268).

Terms and conditions

Ordering and delivery

Available for home delivery

Selected items are available to order for delivery direct to your home. Available for selected locations, restrictions apply. Delivery charges may apply. See diy.com for further details. When buying at diy.com we'll tell you the delivery time during the checkout. If ordering in store please ask.

Store delivery service

If you're not able to get your items home from store why not use our store delivery service? This service enables you to have your items delivered to the ground floor of choice in your home. Ask your local store for details on their delivery area. Charges may apply.

Ordering & delivery FAQs

Will all of my home delivered items arrive together?

You can select the same delivery date for several products at the checkout at diy.com. However, items delivered by different partners may arrive separately and at different times.

Do you deliver to my address?

We're currently unable to deliver online orders to the Republic of Ireland, Jersey, Guernsey, Isles of Scilly, Scottish Islands (including Isle of Skye, Isle of Arran, Isle of Colonsay, Isle of Cumbrae, Isle of Jura, Isle of Coll, Isle of Eigg, Isle of Rhum, Isle of Canna), Orkney Islands, Outer Hebrides and BFPO addresses.

Bulk products will be delivered to the kerbside outside of your address. You'll be advised at the checkout if this is the case, and you'll be responsible for moving these items onto your property.

Can B&Q let me know the time of my delivery?

Some of our delivery partners may contact you in advance by phone or by text message and may let you know either an estimated arrival time or confirm an am/pm delivery slot. If this applies to your order, we'll let you know before you check out and in your confirmation email.

When will my home delivery order arrive?

For the majority of products on diy.com, we'll either be able to let you know, or let you choose, a delivery date before you check out. For all other products, we'll let you know that we'll be in touch by phone or text message to arrange a delivery date.

Deliveries may be made between 8am and 6pm.

When can I collect my Click + Collect order?

If you order before 7pm Monday to Friday or 4pm Saturday and Sunday, your Click + Collect order will be available from 1pm the next day in your chosen store. Please note that we have some stores where your order will take two days to be ready and can then be collected after 6pm (this includes stores in Northern Ireland and on the Isle of Man, please see www.diy.com/click-collect for the full list).

Find out more about when your order will be ready for collection on our Click + Collect page on diy.com/click-collect

If you don't collect your order straightaway, we'll hold it in store for you for 7 days. If it's not been collected after 7 days, one of our team will be in contact with you.

Where do I collect my Click + Collect order from?

Your Click + Collect order will be available at the Click + Collect point in your chosen store. Look for the Click + Collect signs in the checkout area.

About our products

All products are subject to availability.

All prices are correct at time of going to press and may be subject to change. Whilst we try to ensure accurate colour representation, please be aware that the photographic process may sometimes alter colours. Some items in our photographs are included for display purposes and are not necessarily intended to be installed as shown with regard to proximity. Please refer to the instructions supplied with your product before installation. A summary of this price guide is available in Braille, large print or on audio cassette. Please ask at your local store for more details.

Finance

At B&Q we have a number of different finance options to suit your needs which could help you fund your purchase.

To see how our finance products could make your dream project more affordable, just visit your local store and ask a member of staff for details or visit diy.com/finances.

Spend £250 for 3 months or £500 for 6 months on Fires and Heating projects -0% APR representative. Please see diy.com/ finance for more details. Credit subject to status. We reserve the right to remove this offer at any time. **B&O Limited acts as a credit broker, authorised and regulated by the Financial Conduct Authority (FRN 712268).**

Doing your bit

The UK's Waste Electrical and Electronic Equipment (WEEE) regulation aims to ensure the waste of electrical and electronic equipment is disposed of in an environmentally friendly way. You can take back any unwanted small electrical products, or if you've purchased a larger, like-for-like product from us, to a B&Q store free of charge. Where you've purchased a large like-for-like electrical product from us within 28 days, we can collect it for a fee per item by calling 0333 014 3529. Visit diy.com for more details.

Returns policy

Please keep your receipt for anything you buy from us. It'll ensure we can help you if you need to bring something back.

If you return a product unused, with the original receipt within 90 days of purchase (or delivery where applicable) we'll exchange the product or issue a refund based on the original method of payment. For purchases made by debit/credit card, the same card must be used to process the refund. B&Q customer sales forms are an acceptable form of receipt.

Products that have been cut, made to measure or mixed to your requirements cannot be exchanged or refunded.

Your consumer rights are not affected

If the product you purchase is faulty, or not as described, we may offer an exchange, refund or repair as appropriate, in accordance with your consumer rights.

Ways to return your items

In the first instance, return via home delivery or diy.com

Contact us on 0333 014 3357.

Lines are open 8am-8pm Monday to Saturday and 10am-4pm Sunday.

Email us at home.delivery@b-and-q.co.uk

Write to us at B&Q Customer Services Centre, North Avenue, Clydebank, West Dunbartonshire, G812NT.

Alternatively, return your items to your local B&Q store

You'll need to take the product, your receipt/sales advice and the debit/credit card you used for payment with you.

Contacts

If you would like to leave feedback about your experience in our stores please let us know.

Email us

You can contact us using our customer support form.

Call or write to us

For questions relating to orders placed for home delivery, please call our dedicated line on 0333 014 3357.

Monday-Saturday 8am-8pm, Sunday 10am-4pm.

For general enquiries call 0333 014 3098. Monday-Friday 8am-8pm, Saturday 8am-5pm, Sunday 10am-4pm.

Or write to us at B&Q Customer Services Centre, North Avenue, Clydebank, West Dunbartonshire, G812NT.

Registered office B&Q Limited, Chestnut Avenue, Chandlers Ford, Hampshire SO53 3LE

Follow us







When you have finished with this brochure please recycle it



Visit us at diy.com



B&Q Limited, Hampshire, S053 3LE BOOK1685 © September 2022 (UK stores only)