

Revive old-fashioned kitchen cupboards, bring new life to the bathroom walls or make a change of style to a tired staircase.

When you want to improve your interior, it's not the ideas that you are missing!

Discover the pleasure of doing it yourself at your own pace and let yourself be guided! V33 has developed a complete range of Renovation paints: durable and fast solutions to change everything ... without changing everything!





P. 3

P. 7





## RENOVATE

# RENOVATION ACCORDING TO YOUR PROJECT • KITCHEN • RADIATORS - HOUSEHOLD APPLIANCES • BATHROOM

• BATHROOMP. 9• FLOORSP. 13PERFORMANCEP. 17COLOUR CHARTP. 19

1

# RENOVATE YOUR KITCHEN



WHITE

LOFT GREY



Find the desire to cook and share meals with your family by giving your kitchen a boost! V33 has created a range of resistant paints for you which do not fear stains or impact. To savour day after day without fear of a lack of taste!







## — PAINT YOUR RADIATORS & HOUSEHOLD APPLIANCES

WHITE





#### ALSO AVAILABLE IN A SPRAY PRECISE & EASY




# YOUR BATHROOM

COTTON

LOFT GREY





Enjoy a moment of relaxation in your renovated bathroom. V33 offers a relaxing and timeless atmosphere for a pure feeling of well-being. And as these paints love water, you can bubble, foam, sing in the shower ... as long as you want!









HING


THE TOUCH UP PEN EASY & QUICK TO RENOVATE the kitchen or bathroom grouting 2 SHADES : White & grey

# RENOVATE YOUR FLOORS

Contraction of the second



ANTHRACITE



Enjoy your family Sundays in a living room brought up to date. With V33, your floors take on new colours: the staircase regains a modern look in anthracite grey and the white parquet illuminates the living room. And as these paints are very resistant, walk, run, dance ... freely!

# REVIVE YOUR FLOORS

WHITE

LOFT GREY

#### Paint for all floors inside the house: • Parquet and stairs made of laminate, varnished, vitreous or painted wood • Tiles in porcelain stoneware, enamelled tiles ...

• Natural hard stones (marble, granite)

#### 5 SHADES FINISH : SATIN

SIZES : 750ML - 2L



## REINFORCED PROTECTION CERAMIC TECHNOLOGY









RESISTANCE

to frequent

traffic



to stagnant water



#### PERFORMANCE AT THE SERVICE OF DECORATION


With Renovation paints from V33, you can be sure that the result will be perfect and will remain so for a long time!

Find solutions developed for each surface, specially formulated to modernise and sustainably protect highly stressed surfaces.

So do not hesitate, renovate!

# RESISTANCE & SUSTAINABILITY

The paint forms a mesh film hard enough to withstand impacts without deterioration. The paint is also formulated to prevent water, grease and detergents from scratching and staining the surface.




### SEALING

The paint creates a durably impermeable barrier. The painted surface is then resistant to repeated water exposure.

## AESTHETICS

The paints have very high coverage (98% minimum opacity) offering you a high quality finish, whatever the surface and material.


# CHOOSE YOUR COLOUR



#### NO MORE HESITATION A TESTER PACK TO BE SURE OF YOUR RENOVATION

Hesitating on your colour and want to undertake a renovation project? Need a small format to help choose? Discover the 50ml tester pot.





# RENOVATION



Preparation is a step that should not be neglected. Be sure to clean all your surfaces with a soda based cleaner (alkaline) like sugar soap.



#### 2. PAINT APPLICATION

• Apply the paint in 2 coats to guarantee the performance and strength. Use a roller suitable for painting. The quality of the tools used has an influence on the final result.

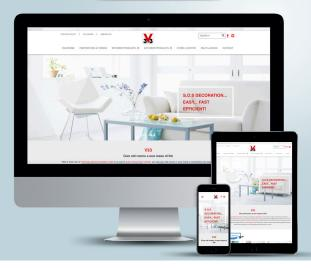
• Allow 6 to 8 hours between each coat and 24 hours for complete drying.

• Painting must be carried out at room temperature, between 12°C and 25°C (to avoid any risk of separation, blisters or traces of recovery). • Optimum performance and strength of these paints is obtained after 20 days. Avoid asking too much of your surface during this time.

• You can maintain your painted surface with a non-abrasive sponge and mild detergent.

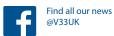
• Depending on the paint you apply, please refer to the instructions on the back of the tin.





Now available from B&Q and on DIY.com Find out more on all our products at

#### www.v33.co.uk



Questions and advice?

Customer Support 01797 367 555 Monday to Thursday 8:30am to 5pm Friday 8:30am to 4pm

info.uk@v33.com V33 UK, Learoyd Road New Romney, Kent, TN28 8XU